



KUBOTA ZERO TAIL SWING COMPACT EXCAVATOR

U17

Kubota's U17 zero-tail swing compact excavator gives you the performance and efficiency you need in tight spaces.





More powerful engine

We've upgraded the engine from 13HP to 17HP, so the U17 delivers more of the power and dependability your work requires. In addition to its superior horsepower and performance, it also offers low noise and vibration levels, exceptional fuel efficiency, and complies with the EPA's 2008 Tier IV emissions regulations.

Improved pump capacity

We've increased the hydraulic pump capacity to 11.9 GPM (45 ℓ /min), giving you the boost of versatility you need to take on a wide variety of jobs.

Digital panel

Informative, interactive and functional, Kubota's Intelligent Control System LCD panel accurately displays timely diagnostic readings and routine maintenance alerts. You'll be kept informed of your current working conditions, engine RPM, temperature and oil levels. It even emits an alert when the tank is nearly full during refueling. These features help reduce downtime and costly repair fees.



Extended dozer arm

Kubota has extended the dozer arm to optimize the clearance between the dozer and the bucket—this makes collecting soil and rocks close to the machine simple and more efficient. And, the extended length of the dozer arm also helps prevent soil or rocks from getting caught between the dozer and the crawler.





From outstanding lifting capacity to incredible operator comfort, the U17 has the features to take your performance higher.

Strong bucket breakout force

The U17 has the power you need for heavy loads and tough excavating jobs, a breakout force of 3,417.2 lbs, with the dedicated bucket and quick coupler.

Strong lifting capacity

Excellent lifting capacity for digging, lifting, and loading is provided by a powerful and responsive front working group. Even when working to the side, using hydraulic attachments, or lifting heavy objects, the U17 has excellent stability, thanks to its innovative counter balancing technology, long tumbler distance, low center of gravity and smooth operation.

Working range

The U17's excellent reach and digging depth ensure that each digging job is performed with maximum efficiency and speed.

Improved travel motor

Kubota has upgraded the U17's travel motor, resulting in a 10% traction increase, when operating in low speed.

Swing bracket pin bushings

KUBOTA

For increased durability and longer life, Kubota has included bushings throughout the U17's pivot points on the swing bracket.



High-back suspension seat

The U17's deluxe high-back seat increases productivity by providing optimum comfort for operators of all sizes.

2-speed travel switch

By placing the 2-speed travel switch on the dozer lever, dozing operations have become faster and easier. The new location also frees up space on the floor for improved operator comfort.



Wrist rests

Adjustable wrist rests help reduce arm movement and increase operator comfort for greater work efficiency.

12V electric power socket -



Wider foot area





Two-pattern Selection System (TPSS)

A quick flip of a lever lets you switch operating patterns from ISO to SAE or vice versa.



Boom cylinder

Located above the boom, the boom cylinder remains safe from damage during breaker or dumping operations. The cylinder design features a larger diameter rod and increased hydraulic pressure for greater lifting power and optimum front attachment speeds.

Smooth operation

Smooth operation across a wide range of jobs is assured, thanks to the U17's advanced variable displacement pumps and Hydraulic Matching System.

Auxiliary hydraulic system

The U17's auxiliary hydraulic system accommodates a variety of attachments, such as breakers and augers. Standard equipment includes port pipes on the arm, bi-directional auxiliary hydraulic controls, and a control valve. The auxiliary hydraulic connections are located within easy reach and incorporate short hoses that are less likely to become tangled or damaged.



If it's easy maintenance you're looking for, take a look at the U17.

Protected motor hoses

For added protection, Kubota has enclosed the travel motor hoses within the track frame, resulting in reduced repair costs and increased durability.



Protected front hoses

For greater protection, the U17's front hoses are routed within the arm. This design also improves operator visibility, increases hose service life, and lowers repair costs.

Hydraulics maintenance

The under-deck hydraulics can be accessed quickly and easily for routine maintenance. There are no bolts to unscrew—just lift the rubber mat and open the floor plate.



UNDER THE COVER

General maintenance

Wide-opening covers provide easy access to the engine oil gauge, coolant reserve tank and dual element air cleaner. It's also easy to access the fuel filter and water separator, battery, radiator and oil cooler. Two-piece hose connections for the dozer and boom cylinders simplify hose replacement, reduce downtime, and virtually eliminate the need to enter the machine for maintenance.





LEFT SIDE HOOD

REAR HOOD

Safe, controlled starts

When the safety control lever is moved upward, the console moves with it, providing more room for entry and exit. To prevent unexpected machine movement during entry or exit, the pilot and travel controls are then disabled. This is the only time that the engine will crank over.

Straight travel

Kubota's Hydraulic Matching System keeps the U17 traveling in a straight line while operating the boom, assisting in loading and off-loading.

U17 OPTIONS

Buckets Spark arrest muffler



Travel alarm

Quick coupler

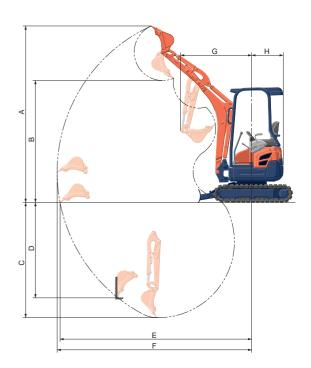


Hydraulic hammer



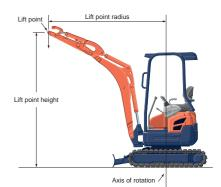
WORKING RANGE

	Mo	odel	U17	
Α	Max. digging height		ft. in. (mm)	11'7" (3540)
В	Max. dumping height	t	ft. in. (mm)	8'0" (2440)
С	Max. digging depth		ft. in. (mm)	7'7" (2310)
D	Max. vertical digging	depth	ft. in. (mm)	6'3" (1910)
E	Max. digging radius at ground		ft. in. (mm)	12'7" (3840)
F	Max. digging radius		ft. in. (mm)	13'9" (3900)
G	Min. turning radius	W/o swing	ft. in. (mm)	4'8" (1440)
		With swing	ft. in. (mm)	3'12" (1215)
Н	Min. tail turning radiu	S	ft. in. (mm)	2'0" (620)



LIFTING CAPACITY

LIF PO	INT	LIFTING CAPACITY OVER-FRONT BLADE DOWN unit=1000 lbs			LIFTING CAPACITY OVER-SIDE unit=1000 lbs		
HEIGHT (ft)		LIFT POINT RADIUS (ft)			LIFT POINT RADIUS (ft)		
		6	8	MAX	6	8	MAX
	6	0.73	0.83	-	0.73	0.63	-
	4	1.39	1.01	0.82	0.93	0.61	0.43
	2	1.79	1.14	0.84	0.86	0.58	0.42
GL	0	1.66	1.12	0.80	0.83	0.56	0.41



Machine with ROPS canopy and rubber crawler, without bucket

SPECIFICATIONS

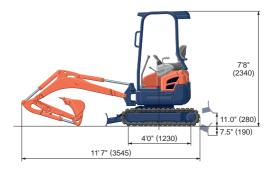
Model		U17				
Type of ROPS /	FOPS		Canopy			
Type of tracks			Rubber			
	Model		Kubota D902-E3			
	Output (SAEJ 1995 gross) HP (kW)/rpm			17.0 (12.7) / 2300		
Engine	Output (SAEJ 1349 net)	ut (SAEJ 1349 net) HP (kW)/rpm		15.2 (11.3) / 2300		
	Displacement cu. in. (cc)			54.8 (898)		
	Overall length ft. in. (mm)			11'7" (3545)		
Dimensions	Overall height ft. in. (mm)			7'8" (2340)		
Dimensions	Overall width ft. in. (mm)			3'3" (990) / 4'1" (1240)		
	Min. ground clearance in. (mm)			5.9" (150)		
I I alas de la composición della composición del	Pump capacity GPM (ℓ/min)			4.57 (17.3) × 2 / 2.75 (10.4) × 1		
Hydraulic system	Auxiliary hydraulic flow GPM (ℓ /min)			7.32 (27.7)		
System	Max. breakout force	Bucket / Arm	lbs. (kgf)	3417.2 (1550) / 1918 (870)		
	Travel speed	Low / High n	nph (km/h)	1.4 (2.1) / 2.6 (4.1)		
	Max. drawbar pull	•	4865 (2207)			
Drive system	Tumbler distance ft. in. (mm)			4'0" (1230)		
Drive system	Crawler length ft. in. (mm)			5'2" (1585)		
	Shoe width in. (mm)			9.1" (230)		
	Ground contact pressure psi (kgf/cm²)			3.8 (0.27)		
Swing system	Unit swing speed		9.1			
Swirig system	Boom swing angle	Left / Right	degree	65 / 58		
	Dimensions	Width	ft. in. (mm)	4'1" (1240) / 3'3" (990)		
Blade	Difficusions	Height	in. (mm)	10.3" (260)		
Diade	Max. lift above ground in. (mm)			11.0" (280)		
	Max. drop below ground in. (mm)			7.5" (190)		
Hydraulic oil (re	servoir / system)		3.4 (13) / 6.1 (23)			
Fuel reservoir			5.02 (19)			
Operating weigh	nt (Including operator's weight 17	75 lbs.)	3814 (1730)			

The company reserves the right to change specifications without notice. This brochure is for descriptive purposes only.

Please contact your local Kubota dealer for warranty information.

DIMENSIONS





Unit: ft. in. (mm)

©2008 Kubota Corporation



KUBOTA CANADA LTD.

Head Office: 5900 14th Avenue, Markham, Ontario L3S 4K4 TEL: (905) 294-7477 FAX: (905) 294-6651
Delta Distribution Centre: 7979 82nd Street, Delta, B.C. V4G 1L7 TEL: (604) 940-6061 FAX: (604) 940-6067
Drummondville Distribution Office: 5705 Place Kubota, Drummondville, PQ, J2B 6V4 TEL: (819) 478-7151 FAX: (819) 478-7836

Visit our web site at: www.kubota.ca



For your safety, Kubota strongly recommends the use of a Rollover Protective Structure (ROPS) and seat belt for almost all applications.